FLORIDACatholic FOLLOW US ON ALL SOCIAL MEDIA @FLORIDACATHOLIC | January 2025

Diocese of Palm Beach Financial Statement January 2025

Dear Brothers and Sisters in Christ.

It is customary at this time of year to share with you the results of the Administrative Offices of our Diocese of Palm Beach for the fiscal year ended June 30. It is also a perfect time to give thanks to God and to reflect upon the many blessings He has bestowed upon us, and in particular, we are especially thankful having recently celebrated the 40th anniversary of the establishment of our Diocese.

The 2024 Diocesan Services Appeal (DSA) theme was "Give us this day our daily bread" which coincided with the National Eucharistic Revival taking place in the U.S. Catholic Church. Just as the Eucharist sustains us spiritually, the generosity of the faithful sustains our vital ministries and programs for the good of our Church in Palm Beach and our neighbors in need that we serve. I am pleased to report that the steadfast generosity of the faithful combined with the improvement in investment returns has made it possible for us to continue to support the very important and growing needs of our Diocese.

I invite you to review our annual examination of the financial results of the Administrative Offices of the Diocese of Palm Beach for the fiscal year ended June 30, 2024. The information contained herein is primarily sourced from the "Report on Audits of Financial Statements," which was prepared by the independent accounting firm of Templeton & Co., LLP. The actual audit report was thoroughly reviewed by our audit committee and accepted by the Diocesan Finance Council. We have modified the report format to make the information more reader friendly, and we have added information on the results of the 2024 DSA as well as the totals received for various monthly collections throughout the year which provide vital support of specifically designated needs within the global Church.


We regularly report our financial results in a multi-page supplement which is included in the Palm Beach e-Edition of the Florida Catholic. As always, we continue to make available a copy of the actual auditors' report on our website (www.diocesepb.org). If you have any specific questions or comments regarding any of this financial information, I invite you to contact the Diocesan Finance Office directly. We remain mindful of our sacred obligation for the proper stewardship of these financial gifts and of our continuing pledge of full accountability and financial transparency.

I remain deeply grateful and wish to express my heartfelt thanks for your prayers and support as we continue to work together to support and sustain the mission and ministries of the Diocese of Palm Beach. May God bless you and watch over you throughout this Jubilee Year of Hope.

With every prayerful wish, I am Sincerely yours in Christ,

M. Darbante

Most Reverend Gerald M. Barbarito **Bishop of Palm Beach**



Give us this day our daily bread. Matthew 6:11

PAROCHIAL RESPONSE TO 2024 DSA

Parish/mission name and city (as of Dec. 31, 2024)	2024 DSA Goal percentage collected
Ascension, Boca Raton	100 +
Cathedral of St. Ignatius Loyola, Palm Beach Gardens	100 +
Emmanual, Delray Beach	80 +
Holy Cross, Indiantown	67 +
Holy Cross, Vero Beach	92 +
Holy Family, Port St. Lucie	99 +
Holy Name of Jesus, West Palm Beach	99 +
Holy Redeemer, Palm City	100 +
Holy Spirit, Lantana	100 +
Mary Immaculate, West Palm Beach	100 +
Notre Dame Mission, Fort Pierce	82 +
Our Lady of Guadalupe Mission, Fellsmere	100 +
Our Lady of Lourdes, Boca Raton	82 +
Our Lady of Perpetual Help Mission, Delray Beach	100 +
Our Lady Queen of Peace, Delray Beach	74 +
Our Lady Queen of the Apostles, Royal Palm Beach	100 +
Sacred Heart, Lake Worth	86 +
Sacred Heart, Okeechobee	100 +
St. Anastasia, Fort Pierce	89 +
St. Andrew, Stuart	100 +
St. Ann, West Palm Beach	100 +
St. Bernadette, Port St. Lucie	39 +
St. Christopher, Hobe Sound	100 +
St. Clare, North Palm Beach	100 +
St. Edward, Palm Beach	100 +
St. Elizabeth Ann Seton, Port St. Lucie	100 +
St. Francis of Assisi, Riveria Beach	100 +
St. Helen, Vero Beach	88 +
St. Joan of Arc, Boca Raton	100 +
St. John Fisher, West Palm Beach	99 +
St. John of the Cross, Vero Beach	87 +
St. John the Evangelist, Boca Raton	97 +
St. Joseph, Stuart	100 +
St. Jude, Boca Raton	96 +
St. Jude, Tequesta	100 +
St. Juliana, West Palm Beach	87 +
St. Lucie, Port St. Lucie	100 +
St. Lucy, Highland Beach	100 +
St. Luke, Palm Springs	92 +
St. Mark, Boynton Beach	93 +
St. Mark the Evangelist, Fort Pierce	100 +
St. Mark the Evangelist, Port Pierce	100 +
St. Martin de Portes, Jersen Beach St. Mary, Pahokee	100 +
St. Matthew, Lantana	100 +
St. Patrick, Palm Beach Gardens	77 +
St. Paul of the Cross, North Palm Beach	100 + 99 +
St. Peter, Jupiter St. Philip Repizi, Belle Glade	87 +
St. Philip Benizi, Belle Glade	
St. Rita, Wellington	100 +
St. Sebastian, Sebastian	100 +
St. Therese de Lisieux, Wellington	96 +
St. Thomas More, Boynton Beach	100 +
St. Vincent Ferrer, Delray Beach	100 +
San Juan Diego, Fort Pierce	79 +
Vietnamese Apostolate	76 +

STATEMENT OF ACTIVITIES, FOR THE FISCAL YEAR ENDED JUNE 30, 2024

Revenues		
Diocesan Services Appeal	\$ 10,156,690	32%
Insurance program	\$ 8,510,502	27%
Contributions and bequests	\$ 1,387,439	4%
Programs and services	\$ 1,344,861	4%
Net investment return	\$ 7,306,121	23%
Interest and dividends	\$ 1,857,766	6%
Special events, net	\$ 601,359	2%
Rental income	\$ 204,000	1%
Cemetery care deposits	\$ 323,349	1%
Other income, net	\$ 29,437	0%
Totals	\$ 31,721,524	100%

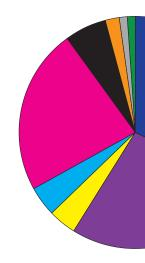
Expenses

Program services		
Social Services	\$ 3,359,490	11%
Diocesan and clergy leadership	\$ 1,454,312	5%
Education	\$ 3,516,746	11%
Seminarians, deacons and women religious	\$ 1,255,345	4%
Outreach, parish and mission support	\$ 2,604,984	8%
Supporting services		
Self-insurance program	\$ 7,666,114	23%
Plant and facilities	\$ 1,399,857	4%
Chancery administration	\$ 3,855,593	12%
Guarantee of indebtedness	\$ 213,500	1%
Change in post-employment benefit obligation	\$ (122,494)	0%
Contribution to priest and lay pension plan	\$ 500,000	2%
Change in net assets	\$ 6,018,077	19%
Totals	\$ 31,721,524	100%

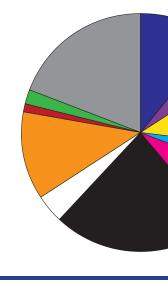
STATEMENT OF FINANCIAL POSITION AT JUNE 30, 2024

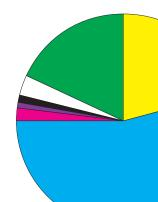
Assets			
Cash and cash equivalents	\$	26,264,921	24%
Portfolio investments	\$	68,398,139	52%
Receivables from diocesan entities, net	\$	2,412,164	2%
Pledge receivable	\$	925,440	1%
Other receivables	\$	188,957	1%
Other current assets	\$	4,136,297	3%
Property and equipment, net	\$	21,724,674	18%
Due from Funds	\$	_	0%
Totals	\$	124,050,592	100%
Liabilities and Net Assets			
Accounts payable and accrued expenses	\$	2,944,729	3%
	\$	2,944,729 1,862,604	3% 3%
Accounts payable and accrued expenses			- /-
Accounts payable and accrued expenses Self-insurance reserves	\$	1,862,604	3%
Accounts payable and accrued expenses Self-insurance reserves Annuities payable	\$	1,862,604 137,243	3% 1%
Accounts payable and accrued expenses Self-insurance reserves Annuities payable Post-employment benefit obligation	\$ \$ \$	1,862,604 137,243 420,013	3% 1% 1%
Accounts payable and accrued expenses Self-insurance reserves Annuities payable Post-employment benefit obligation Guarantee of indebtedness reserve	\$ \$ \$ \$	1,862,604 137,243 420,013 852,549	3% 1% 1% 2%

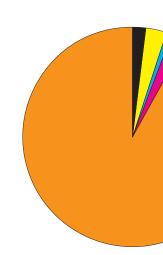
Revenues



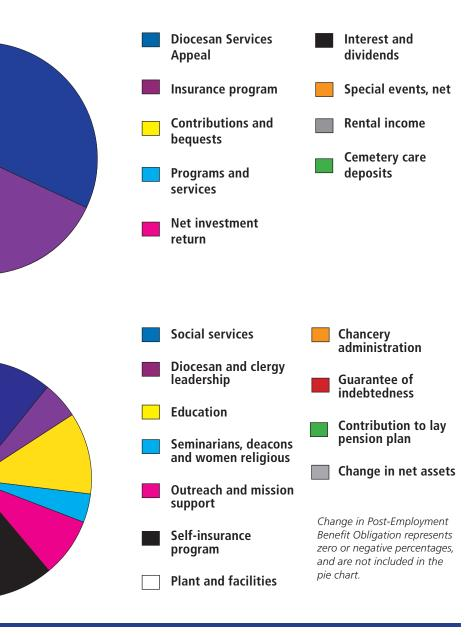
Expenses

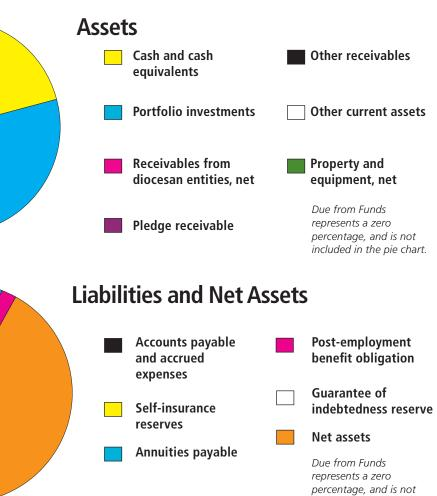






FINANCIAL STATEMENT **B3**





included in the pie chart.

DIOCESAN COLLECTIONS JULY 2023 TO JUNE 2024

Month collected	Collection title	Funds collected			
July 2023	Catholic Relief Services	\$	110,832		
August 2023	Church in Latin America / Church in Africa	\$	104,640		
September 2023	Respect Life / Migrants	\$	98,215		
October 2023	World Mission Sunday	\$	101,743		
November 2023	Campaign for Human Development	\$	106,449		
December 2023	Retirement Fund for Religious	\$	180,957		
January 2024	Catholic Education Support	\$	112,649		
February 2024	Diocesan Retired Priests	\$	237,658		
March 2024	Education of Seminarians and Priestly Formation	\$	156,363		
March 2024	Holy Land/Good Friday	\$	143,502		
April 2024	Peter's Pence	\$	114,903		
May 2024	Catholic Communication/ Catholic University	\$	92,780		
June 2024	Black and Indian Missions / Home Missions	\$	93,605		

See individual parish contributions on pages A??? or visit: www.diocesepb.org/finance-documents

COLLECTION DESCRIPTIONS

July: Catholic Relief Services — Assists poor and hungry people abroad and immigrants and refugees to the United States.

August: Church in Latin America and Africa — Funds pastoral projects in Central and South America, the Caribbbean, and Africa.

September: Respect Life/Migrants — Provides resources for local pro-life activities and aid to migrant missions.

October: World Mission Sunday — Supports the Church's missions throughout the world.

November: Campaign for Human Development/ **Propagation of the Faith** — Provides financial assistance to projects in the United States that reduce poverty.

December: Retirement Fund for Religious — Assists religious orders with financial support for elderly priests and sisters.

January: Catholic Education Support — Provides direct support to local Catholic schools within the Diocese of Palm Beach.

February: Diocesan Retired Priests — Provides support to retired priests within the Diocese of Palm Beach.

March: Education of Seminarians and Priestly **Formation** — Assists the Church to cultivate and form future priests within the Diocese of Palm Beach.

March: Holy Land — Support for Christians, all people, and sacred places in the Holy Land.

April: Peter's Pence — Funding for the Holy Father to provide worldwide emergency relief as needed.

May: Catholic Communication Campaign/Catholic **University** — Funds Catholic organizations that help spread the good news through media and social networking, and provides student scholarships to attend The Catholic University of America.

June: Black and Indian Missions and Home **Missions** — Support for evangelization programs and Catholic communities in the United States.

Statement of Activities, by fund, for the fiscal year ended June 30, 2024

	0	Operating Fund		Plant Fund	S	elf-Insurance Fund	Skaff Senior Housing Fund			Eliminating Entries	Summary	
Revenues	- 1		_									
Diocesan Services Appeal	\$	10,156,690	\$		\$		\$		\$		\$ 10,156,690	32%
Insurance program	\$		\$		\$	8,886,450	\$		\$	(375,948)	\$ 8,510,502	27%
Contributions and bequests	\$	1,387,439	\$		\$		\$		\$		\$ 1,387,439	4%
Programs and services	\$	2,142,861	\$	—	\$	_	\$	_	\$	(798,000)	\$ 1,344,861	4%
Net investment return	\$	6,436,864	\$	_	\$	_	\$	869,257	\$	—	\$ 7,306,121	23%
Interest and dividends	\$	860,000	\$	—	\$	357,559	\$	640,207	\$	_	\$ 1,857,766	6%
Special events, net	\$	601,359	\$	_	\$	_	\$		\$	_	\$ 601,359	2%
Rental income	\$	204,000	\$	_	\$	_	\$		\$	_	\$ 204,000	1%
Cemetery care deposits	\$	323,349	\$	_	\$	_	\$	_	\$	_	\$ 323,349	1%
Other income, net	\$	7,577	\$	4,200	\$	17,660	\$	_	\$	_	\$ 29,437	0%
Totals	\$	22,120,139	\$	4,200	\$	9,261,669	\$	1,509,464	\$	(1,173,948)	\$ 31,721,524	100%
Expenses							\$		·		· · · · ·	
Program services												
Social services	\$	3,374,332	\$	_	\$	_	\$	_	\$	(14,842)	\$ 3,359,490	11%
Diocesan and clergy leadership	\$	1,469,216	\$	_	\$		\$		\$	(14,904)	\$ 1,454,312	5%
Education	\$	3,532,519	\$	_	\$	_	\$	_	\$	(15,773)	\$ 3,516,746	11%
Seminarians, deacons and women religious	\$	1,269,621	\$	_	\$	_	\$	_	\$	(14,276)	\$ 1,255,345	4%
Outreach, parish and mission support	\$	2,808,218	\$	_	\$	_	\$	_	\$	(203,234)	\$ 2,604,984	8%
Supporting services												
Self-insurance program	\$	—	\$	_	\$	8,464,114	\$	_	\$	(798,000)	\$ 7,666,114	23%
Plant and facilities	\$	546,805	\$	931,170	\$	_	\$	_	\$	(78,118)	\$ 1,399,857	4%
Chancery administration	\$	3,889,602	\$	_	\$	_	\$	792	\$	(34,801)	\$ 3,855,593	12%
Guarantee of indebtedness	\$	213,500	\$	_	\$	_	\$	_	\$	_	\$ 213,500	1%
Change in post-employment benefit obligation	\$	(122,494)	\$	_	\$	_	\$	_	\$	_	\$ (122,494)	0%
Contribution to priest and lay pension plan	\$	500,000	\$	_	\$		\$	_	\$		\$ 500,000	2%
Change in net assets	\$	4,638,820	\$	(926,970)	\$	797,555	\$	1,508,672	\$	—	\$ 6,018,077	19%
Totals	\$	22,120,139	\$	4,200	\$	9,261,669	\$	1,509,464	\$	(1,173,948)	\$ 31,721,524	100%

Statement of Financial Position, by fund, at June 30, 2024

	(Dperating Fund		Plant Fund	S	Self-InsuranceSkaff SeniorFundHousing Fund		Eliminating Entries		Summary			
Assets													
Cash and cash equivalents	\$	11,152,079	\$	1,664,791	\$	\$12,360,576	\$	1,087,475	\$	_	\$	26,264,921	21%
Portfolio investments	\$	47,773,840	\$		\$	_	\$	20,624,299	\$	_	\$	68,398,139	54%
Receivables from diocesan entities, net	\$	2,412,164	\$		\$	_	\$	_	\$	_	\$	2,412,164	2%
Pledge receivable	\$	925,440	\$		\$	_	\$	_	\$	_	\$	925,440	1%
Other receivables	\$	96,246	\$	_	\$	92,711	\$	_	\$	_	\$	188,957	1%
Other current assets	\$	184,074	\$	_	\$	3,952,223	\$	_	\$	_	\$	4,136,297	3%
Property and equipment, net	\$	_	\$	21,724,674	\$	_	\$	_	\$	_	\$	21,724,674	18%
Due from funds	\$	6,132,624	\$	—	\$	_	\$	_	\$	(6,132,624)	\$	—	0%
Totals	\$	68,676,467	\$	23,389,465	\$	16,405,510	\$	21,711,774	\$	(6,132,624)	\$	124,050,592	100%
Liabilities and Net Assets													
Accounts payable and accrued expenses	\$	2,799,086	\$	77,117	\$	68,526	\$	_	\$	_	\$	2,944,729	3%
Self-insurance reserves	\$	_	\$		\$	1,862,604	\$	_	\$	_	\$	1,862,604	2%
Annuities payable	\$	137,243	\$		\$	_	\$	_	\$	_	\$	137,243	1%
Post-employment benefit obligation	\$	420,013	\$	_	\$	_	\$	_	\$	_	\$	420,013	1%
Guarantee of indebtedness reserve	\$	852,549	\$	_	\$	_	\$	_	\$	_	\$	852,549	2%
Net assets	\$	64,467,576	\$	17,414,249	\$	14,474,380	\$	21,477,249	\$	_	\$	117,833,454	91%
Due to funds	\$		\$	5,898,099	\$		\$	234,525	\$	(6,132,624)	\$	_	0%
Totals	\$	68,676,467	\$	23,389,465	\$	16,405,510	\$	21,711,774	\$	(6,132,624)	\$	124,050,592	100%

SUMMARY OF PALM BEACH DIOCESE NON-PAROCHIAL COLLECTIONS — JULY 2023 TO JUNE 2024

Diocese of Palm Beach Financial Report

s we have reported in the past, the chart to the right reflects Let the details associated with the monthly non-parochial collections taken up in the parishes. Parishes submit the total amount received for a given collection directly to the diocesan Finance Office which, in turn, forwards the funds to the appropriate party. Most of these collections fall under

the philanthropic authority of the U.S.

Conference of Catholic Bishops' Office of National Collections, which receives the proceeds from dioceses across the country and sends the funds to the

ultimate beneficiaries. Some collections are shared between the U.S. conference beneficiary and the local diocese. Other collections are designated for the exclusive use of the Diocese of Palm Beach.

This chart reflects some instances where there is no dollar amount shown for a particular parish and collection. This simply means the collected amount was not reported and submitted to the diocesan Finance Office within the required 60 days of the scheduled collection.

More information is available on these websites: www.usccb.org/ nationalcollections; and www.diocesepb.org/ finance-documents.

See Pages B1-B4 — for a full financial report, including a description for each of these collections.

Non-parochial Collections	July 2023	August 2023	September 2023	October 2023	November 2023	December 2023	January 2024	February 2024	March 2024	March 2024	April 2024	May 2024	June 2024
Parish/mission name and city	Catholic Relief Services	Church in Latin America/ Church in Africa	Respect Life/ Migrants	World Mission Sunday/ Propagation of the Faith	Campaign for Human Development	Retirement Fund for Religious	Catholic Education Support	Diocesan Retired Priests	Education of Seminarians and Priestly Formation	Holy Land (Good Friday)	Peter's Pence	Catholic Communication/ Catholic University	Black and Indian Missions Home Missions
Ascension, Boca Raton	\$ 1,122.00	823.00	684.00	460.00	392.00	1,870.00	288.00	729.00	1,366.00	1,157.00	629.00	340.00	718.00
Emmanuel, Delray Beach	\$ 1,651.00	1,318.00	1,427.00	1,635.00	1,452.00	1,836.00	1,449.00	2,544.00	2,026.00	4,229.00	1,881.00	863.00	1,102.00
Holy Cross Church, Indiantown	\$ 4,606.20	2,389.17	2,123.87	2,585.95	3,054.40	15,546.92	4,555.09	5,245.74	3,741.78	4,056.11	3,765.63	2,068.14	2,135.58
Holy Cross Church, Vero Beach	\$ 640.00		731.00	300.00	300.00	300.00	1,052.00	916.00	883.76	674.00	763.00		_
Holy Family Church, Port St. Lucie	\$ 1,389.02	1,673.06	1,664.48	1,836.30	1,401.01	2,501.09	849.00	7,076.61	2,765.51	2,333.74	2,497.54	1,492.95	1,753.30
Holy Name of Jesus, West Palm Beach	\$ 5,711.70	4,028.00	4,444.00	1,860.52	1,890.00	3,066.00	2,102.00	10,304.00	4,983.00	5,360.00	3,508.00	3,766.00	4,468.00
Holy Redeemer, Palm City	\$ 1,665.00	1,641.00	1,735.00	2,547.00	1,514.00	3,267.30	2,089.00	2,930.00	1,975.00	2,677.00	1,830.00	1,812.00	1,701.00
Holy Spirit, Lantana	\$ 1,787.00	1,522.25	1,649.17	1,875.55	1,670.00	2,123.20	1,949.00	2,624.00	2,527.00	2,988.18	2,030.00	1,856.00	1,918.00
Juan Diego Centro, Fort Pierce	\$ 1,682.00	1,927.00	1,649.00	1,670.00	1,808.00	1,741.00	1,613.00	_	2,121.00	2,731.00	1,607.00	1,698.00	1,701.00
Mary Immaculate, West Palm Beach	\$ 756.00	634.00	834.00	274.00	833.00	_	1,054.00	321.00	1,026.00	_	_		_
Notre Dame Mission, Fort Pierce	\$ 296.00	_		—	_	_	—	1,524.65	1,017.00		—	475.95	—
Our Lady of Guadalupe Mission, Fellsmere	\$ 797.00	799.00	753.00	1,049.00	1,904.80	2,600.96	1,000.00	1,396.48	1,161.60	1,342.75		_	—
Our Lady of Lourdes, Boca Raton	\$ 3,807.51	3,581.13	3,284.96	3,465.90	3,425.60	3,748.65	3,196.75	6,782.52	3,816.62	6,142.00	3,625.62	3,541.90	3,513.85
Our Lady of Perpetual Help, Delray Beach	\$ 273.00	202.00	169.00	229.00	384.00	309.00	311.00	1,523.00	_	5,578.00	256.00	220.00	231.00
Our Lady Queen of Peace, Delray Beach	\$ 1,959.00	1,322.00	1,487.00	2,273.00	1,396.00	2,231.00	2,502.00	3,596.00	2,013.00	3,110.00	2,882.00	2,402.00	—
Our Lady Queen of the Apostles, Royal Palm Beach	\$ 3,157.00	5,937.50	2,900.00	4,324.00	3,155.50	4,229.00	3,253.00	5,217.00	2,332.00	4,136.00	3,934.00	2,613.00	3,191.00
Sacred Heart Church, Lake Worth	\$ 3,142.00	2,841.00	3,152.03	2,793.00	5,780.00	6,022.25	3,027.00	3,281.00	3,101.00	173.00	2,750.00	2,789.00	2,784.00
Sacred Heart Church, Okeechobee	\$ 1,089.36	2,097.00	_	2,133.75	2,061.16	1,835.38	2,835.05	3,858.60	3,160.02	2,111.00	2,205.36	1,901.66	1,689.00
St. Anastasia, Fort Pierce	\$ 834.00	929.00	1,033.00	1,067.00	904.00	1,136.00	1,100.00	1,268.09	1,187.00	1,058.00	1,088.00	800.00	1,085.00
St. Andrew Church, Stuart	\$ 1,712.00	531.00	637.00	_	748.00	960.00	920.00	3,572.00	936.00	1,181.00	1,547.00	715.00	740.00
St. Ann, West Palm Beach	\$ 331.00	358.40	383.93	41.00	616.95	552.09	446.64	485.89	575.46	1,768.00	340.52	382.88	301.98
St. Bernadette, Port St. Lucie	\$ 2,946.00	2,820.00	3,030.00	3,424.00	3,906.00	4,864.00	4,658.00	5,225.00	_	4,043.00	3,905.00	3,091.00	2,955.00
St. Christopher, Hobe Sound	\$ 2,900.00	2,680.00	8,253.00	3,309.00	3,933.00	7,924.00	4,604.00	10,057.00	6,841.00	3,030.00	6,032.00	3,154.00	2,566.00
St. Clare, North Palm Beach	\$ 2,062.00	1,769.00	2,313.00	1,856.00	1,877.00	2,945.00	1,964.00	3,163.00	2,166.00	2,216.00	1,898.00	2,875.00	1,963.00
St. Edward, Palm Beach	\$ 4,515.00	1,748.00	5,696.00	5,206.00	3,953.00	12,291.00	6,823.00	28,853.00	30,943.00	_	6,642.00	5,160.00	2,266.00
St. Elizabeth Ann Seton, Port St. Lucie	\$ 1,348.00	1,264.00	1,826.00	1,326.00	1,557.00	1,998.00	1,744.00	2,025.00	2,583.00	871.00	1,334.00	1,399.00	1,837.00
St. Francis of Assisi, Riviera Beach	\$ 48.00	30.00	5.00	60.00		45.00	70.00		70.00	424.00	77.00	35.00	75.00
St. Helen, Vero Beach	\$ 4,475.00	4,801.00	4,780.00	4,349.00	3,762.00	6,278.00	4,291.00	7,640.00	6,211.00	4,666.00	3,917.00	3,171.00	3,615.00
St. Ignatius Loyola Cathedral, Palm Beach Gardens	\$ 1,771.00	3,450.00	3,242.00	3,078.00	1,103.00	3,495.00	2,745.00	5,379.00	3,120.00	2,858.00	1,909.00	1,087.00	2,208.00
St. Joan of Arc, Boca Raton	\$ 1,762.00	1,826.00	2,105.00	1,503.00	1,962.00	3,677.00	2,102.70	3,177.00	3,450.00	8,658.00	3,076.00	1,951.00	1,909.00
St. John Fisher, West Palm Beach	\$ 1,462.00	1,097.00		853.51	1,227.29	1,878.00	1,137.00	890.00	1,424.25	766.50	1,195.00	1,593.25	1,272.43
St. John of the Cross, Vero Beach	\$ 2,928.00	3,473.00	3,196.00	3,396.00	3,934.00	13,638.71	3,580.66		3,893.00	5,765.00	799.00	1,884.00	4,257.00
St. John the Evangelist Church, Boca Raton	\$ 1,853.00	1,504.00	1,893.00	1,846.00	2,469.00	2,396.00	1,875.00	2,513.00	2,017.00	750.00	1,821.00	1,413.00	1,865.00
St. Joseph Church, Stuart	\$ 2,800.00	2,569.00	2,451.00	3,428.00	3,369.00	5,556.00	4,126.00	4,203.00	4,298.00	5,097.00	3,725.00	3,070.00	2,962.00
St. Jude Church, Boca Raton	\$ 2,339.00	2,093.00	2,163.00	2,555.00	1,986.00	3,000.00	2,318.00	3,813.00	1,638.00	4,809.00	1,703.00	2,174.00	1,919.00
St. Jude Church, Tequesta	\$ 1,021.00	1,191.00	1,614.50	1,809.00	1,832.00	1,455.00	—	5,080.00	—	1,075.00	2,572.00	572.00	549.00
St. Juliana Church, West Palm Beach	\$ 1,503.00	1,744.00	1,525.00	2,611.00	2,764.00	3,430.00	3,495.00	3,339.00	3,090.00	2,913.00	3,386.00	2,367.00	3,048.00
St. Lucie Church, Port St. Lucie	\$ 3,490.00	2,729.00	2,927.00	3,135.00	1,357.00	5,408.25	3,463.25	4,919.00	3,700.00	3,984.00	2,671.00	2,761.00	3,262.00
St. Lucy Church, Highland Beach	\$ 667.00	622.00	483.00	1,217.00	938.00	1,254.00	1,550.00	2,846.00	3,252.00	2,087.00	2,051.00	1,289.00	1,041.00
St. Luke Church, Palm Springs	\$ 4,278.00	3,542.00	2,617.50	3,085.50	1,565.50	5,238.00	_	4,597.50	3,274.00	4,742.00	2,832.00	2,193.00	2,113.00
St. Mark Church, Boynton Beach	\$ —	—	1,777.35	1,684.70	1,542.53	—	1,831.75	2,266.10	1,997.50	2,363.62	2,642.57	1,727.25	1,702.55
St. Mark the Evangelist, Fort Pierce	\$ 998.00	1,246.00	933.00	994.00	1,105.00	—	952.00	2,560.00	1,287.00	1,124.00	811.00	1,280.00	972.00
St. Martin de Porres, Jensen Beach	\$ 1,165.70	733.00	787.00	1,041.00	1,087.00		791.00	1,694.05	1,549.00	2,865.00	996.00	540.00	794.00
St. Mary Church, Pahokee	\$ 662.60	640.00	862.50	863.86	768.00	973.00	565.30	496.00	433.00	455.00	434.00	372.00	
St. Matthew Church, Lake Worth	\$ 2,846.00	2,814.00	2,749.00	2,621.00	2,858.00	3,530.00	2,643.00	4,118.00		3,492.00	1,343.00	2,669.00	2,909.00
St. Patrick Church, Palm Beach Gardens	\$ 2,622.00	3,297.00	1,443.00	180.00	3,813.00	5,879.00	4,636.00	6,640.00	5,457.00	3,740.00	4,274.00	3,105.00	2,890.00
St. Paul of the Cross, North Palm Beach	\$ 6,174.00	5,810.60	—	1,466.00	3,201.00	4,146.25		3,375.81	479.00	4,303.00	4,345.08	2,407.25	2,762.00
St. Peter Church, Jupiter	\$ 3,841.00	5,542.00	3,722.00	4,066.00	4,160.00	7,214.00	4,524.00	9,842.00	5,502.00	4,761.00	4,372.00	3,379.00	3,771.00
St. Philip Benizi, Belle Glade	\$ 596.00	598.00	675.00	758.00	656.00	468.00	944.00	1,085.00	1,171.00	1,210.00	1,018.00	956.00	1,108.00
St. Rita Church, Wellington	\$ 1,499.22	989.00	1,020.00	2,045.00	1,421.00	2,311.44	1,640.66	8,045.00	881.00	3,093.00	1,703.38	1,170.00	1,670.00
St. Sebastian Church, Sebastian	\$ 2,489.12	2,657.12	2,076.12	2,316.12	3,116.12	4,598.12	3,004.12	4,662.12	3,753.12	2,635.12		57.00	
St. Therese de Lisieux, Wellington	\$ 1,074.00	788.00	1,122.00	1,259.00	1,544.00	1,943.00	1,343.00	8,289.00	2,030.00	1,661.00	1,707.00	1,585.00	2,307.00
St. Thomas More, Boynton Beach	\$ 2,539.00	2,943.00	38.00	1,922.00	2,402.00	3,889.00	3,078.00	21,670.00	3,873.00	—	2,493.00	2,553.00	1,900.00
St. Vincent Ferrer, Delray Beach	\$ 1,749.18	1,077.21	149.00	59.00	590.01	3,348.44	558.00		3,265.00	239.00	79.00	3.00	104.00
Donations Received at Pastoral Center	\$	—	—	—		10	_	—	_	—	_	—	—
TOTALS	\$ 110,832	104,640	98,215	101,743	106,449	180,957	112,649	237,658	156,363	143,502	114,903	92,780	93,605