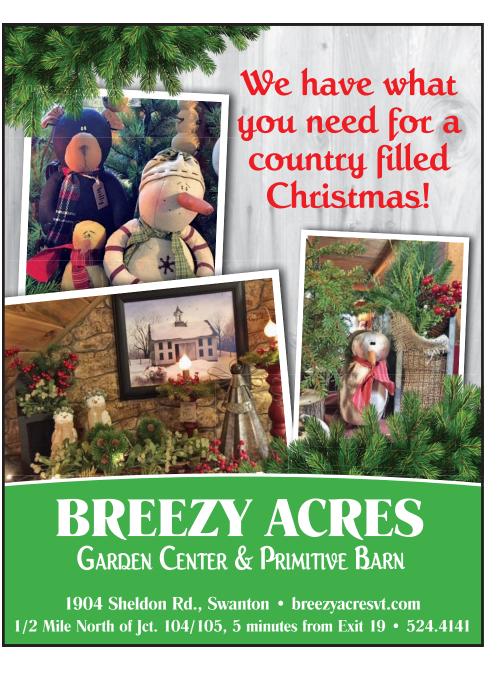
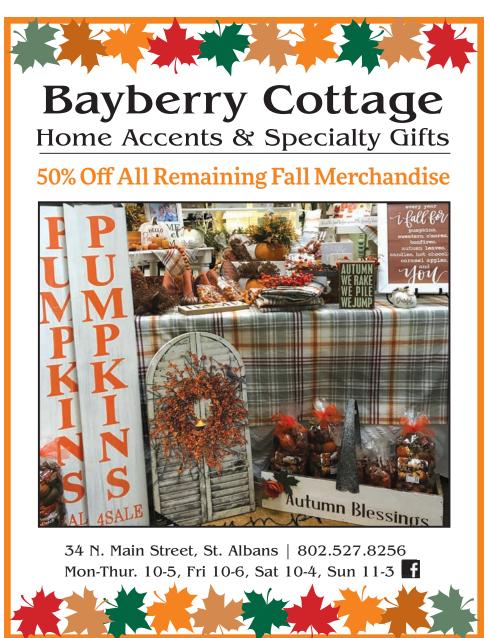
SAINT ALBANS
MESSENGER

# to the Holidays.



Look <u>inside</u> to see how to win *GIFT CARDS* from local businesses!









# Designed to make the toughest work easy.



- **HUSOVARNA 125B**
- Cylinder displacement: 28 d
- Air flow in pipe: 425 cfm
- Easy to operate with in lined air outlet

Price: \$159.95



HUSQVARNA 562 XP

- Cylinder displacement: 59.8 co
- Power output: 4.7 hp
- $\bullet$  X-Torq® engine cuts emission and fuel consumption Price: \$ 749.95



**HUSQVARNA 580BTS** 

- Cylinder displacement: 75.6 c
- Air flow in pipe: 908 cfm
- X-Torq® engine cuts emission and fuel consumption

  Price: \$ 549.95



HUSQVARNA ST 227P

- Working width: 27 inchCylinder displacement: 254 cc
- Two-stage system for efficient snow clearing

#### www.husqvarna.com

Copyright © 2014 Husqvarna AB (publ). All rights reserved.

#### **MILTON RENTAL AND SALES**

802-893-4326

7 Nancy Drive Milton, VT 05468

Limited time financing and rebates on select models, Visi us online at WWW.miltonrentalandsales.com







November 14, 2019 Holiday Guide • 3



**Breezy Acres** Garden Center Exit 18

Harvest Equipment Mystic Waters

Milton Rental

Rene Fournier

281 North Main Street, St. Albans, VT 05478

12/13

SAINT ALBANS **MESSENGER** 

REPORTER

Colchester Sun



Name: Mailing Address:	
Email:	Phone:

4 · Holiday Guide November 14, 2019



#### **Amish built ELM HILL FARM FENCING** sheds from Lancaster, PA. **Premium Materials Idaho Red Big Discounts** used on all Sheds on 12 ft Garages **Cedar Rail in** - Many styles of & Sheds **Outdoor Poly and Cedar** Stock **Furniture to choose** from! OPEN 7 DAYS A WEEK **Routes 2 & 7,** Colchester, VT

(802) 878-4111







November 14, 2019 Holiday Guide • 5

### **Kids Corner**

Celebrate the holidays

Color in these pictures to create your own masterpiece.





empowermedspa.com

You've never

experienced breakfast

like this!

Now serving dinner from 4-8pm Saturday nights only

WED+THUR
7AM-12PM

FRIDAY
74M-2PM

SAT+SUN 7AM-1PM MON+TUES
CLOSED

359 Lake Street, Saint Albans • (802) 528-2865





empowermedspa.com

# Beating the Holiday Blues

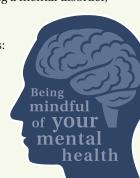


#### What are the holiday blues?

The holiday blues are temporary feelings of sadness, self-reflection, loneliness, and anxiety. For those experiencing a mental disorder, the holidays can heighten their symptoms.

Tips for dealing with the stress of the holidays:

- 1 Set realistic holiday expectations
- 2 Do not take on more than you can handle
- 3 Keep track of holiday spending
- 4 Spend time with supportive and caring people
- 5 Eat and drink in moderation



You are not alone. NCSS is here to help.

Are you in crisis or do you need immediate assistance?

Call 802-524-6554 Ext. 1 now.

NCSS provides intervention and support services to children, adolescents, and adults with emotional and behavioral problems; mental disorders; and intellectual disabilities.

# NORTHWESTERN COUNSELING

& SUPPORT SERVICES



Serving Franklin & Grand Isle Counties

107 & 130 Fisher Pond Road St. Albans, Vermont 05478 learn more about our services at www.ncssinc.org



6 · Holiday Guide November 14, 2019









November 14, 2019 Holiday Guide • 7



## How to create a durable gingerbread house

Gingerbread cookies and houses are one of the many symbols of the holiday season, alongside Christmas trees and twinkling lights. In fact, few confections symbolize the holidays more so than gingerbread.

Many a child (or a child at heart) has spent hours carefully trying to create decorative gingerbread houses. Although gingerbread recipes span various cultures, gingerbread houses originated in 16th century Germany. The fairy tale "Hansel and Gretel" helped solidify the popularity of gingerbread, which became part of Christmas traditions.

Even though gingerbread houses can be fun to make, there's no denying it can be exacting work — especially for those who strive for perfection. Prepackaged kits attempt to take some of the guesswork out of the equation, but those who are crafting from scratch can employ these tips as they build their gingerbread houses.

- Go for form and not flavor. Few gingerbread houses ever get eaten, so focus on finding a dough that will bake up rock hard as opposed to one that tastes good.
- Get the right icing texture. Pastry artist Catherine Beddall says royal icing is the preferred "glue" to adhere gingerbread pieces. Beddall says icing should be thick like peanut butter and not runny.
- Mind the dough. Do not roll out the gingerbread dough too thin or it may become brittle after being cooked. Always cut out shapes before the gingerbread is baked. Let the baked pieces sit overnight to cool completely before using them to build.
- Patience is key. Allow the icing to dry for at least a couple of hours after adhering each piece and before moving and handling the house, says Beddall. Work in stages so that individual items can be decorated and allowed to dry. Then the walls can be put together, followed by the roof pieces.
- Kids likely will need help. Children may not have the patience or steadiness to handle complete gingerbread construction. They can decorate the separate pieces of the house while the components are laying flat, which is easier for kids. Adults can do the main assembly later on.
- Utilize a template. Free-handing may not be easy. Cut out templates using cardboard or posterboard for various gingerbread pieces.

One of the most important tips is to have fun. Don't take gingerbread house making too seriously as a novice. Rather, enjoy the experience and the centuries-old tradition.











8 · Holiday Guide November 14, 2019