

How home design trends are evolving for social distancing

OVID-19 has brought changes to everything, and home design is no exception. Experts are expecting to see lasting impacts on everything from the materials we use to the rooms we prioritize. Check out these and other noteworthy trends:

Houses over apartments: Many people who live in condos or apartments do so to be closer to the action - work, entertainment and shops — and never planned on spending much time at home. But the pandemic has changed that, and more people are going to want a home that offers plenty of room and outdoor space in case they need to self-isolate again.

Self-sufficiency: A hard lesson we've learned is that things and services we thought we could count on aren't necessarily a sure thing, so items that increase self-reliance will become very popular. Expect to see more homes with sources of energy like solar panels, sources of

heat like fireplaces and stoves, and even urban and indoor gardens that allow you to grow your own produce.

Outdoor living: Between playgrounds closing and parks becoming overcrowded, many of us are turning to our balconies, patios and backyards for fresh air and nature. This means we're going to be investing more in our outdoor spaces, with functional kitchens, soothing water features, cozy firepits, and high-quality outdoor furniture to create a much-needed escape.

Healthier spaces: Thanks to spending more time indoors and reprioritizing our health, we'll turn to design to help ensure our homes are safe and healthy for our families. We'll see a rise in products like water filtration systems as well as materials that improve indoor air quality. For new homes and additions, alternatives to wood-framing like insulated concrete forms from Nudura, which offer improved ventilation for healthier indoor



air quality and an environment that's less susceptible to mold, will be key.

Home office space: Business experts are suggesting many companies will see that working from home is not only possible but offers tangible benefits, like saving money on office space rent. With working from home on the rise, creating a home office space that inspires productivity will be a major project many of us tackle. Luxury home office furniture

that feels chic and blends into your décor as well as ergonomic chairs and desks will see a major boost.

Custom and quality: With the hit to the economy, people are going to be buying less, but what they do buy will be better quality, while at the same time making an effort to support American businesses. When it comes to design, trends will shift to locally made furniture, custom-built homes and pieces and materials that stand the test of time.



GET YOUR GRILL ON!

Come in and see our brand new **Broil King Pellet Grill**

Perfect for **Father's Day!**

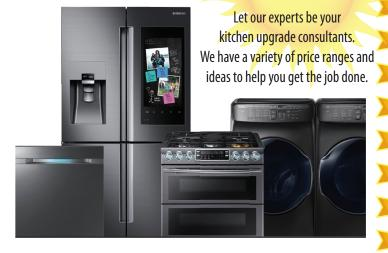


Broîl Kîng.



503-842-2211 • all star appliance.net **2111 Third Street, Tillamook**

It's kitchen remodeling time. Are you upgrading your home or rental property?



Signs your gutters are in need of repair

Spring is a great time to tackle projects around the house. The weather each sprinh allows homeowners to make improvements to their homes' exteriors without worrying about extreme heat or cold, while interior projects like painting are made easier because homeowners can open the windows to allow for proper ventilation.

Spring also marks a great time to prepare for upcoming projects that can make work that much easier. For example, spring is a great time to take stock of your gutters so you can address any issues before leaves begin to fall or the first snowstorm touches down. Compromised gutters can contribute to water issues in basements and adversely affect a home's foundation if not addressed immediately, so it behooves homeowners to learn the signs that gutters are in need of repair or replacement.

• Gutters hanging off the home: Gutters were once installed predominantly with spikes. However, many industry professionals now install gutters with hanger brackets. Why the change? Spikes loosen over time, leading to the gutters hanging off the home. That can contribute to serious issues if left untreated. Gutters hanging off the home need not necessarily be replaced, but rather secured to the home, ideally with hanger brackets instead of spikes. Brackets hook into the front of the gutter and are then screwed into the fascia of a home. A professional who specializes in gutter repair can perform this task relatively quickly, and it's an inexpensive yet highly effective solution.

• Gutter separation: Gutters that are no longer fastened together can leak and contribute to issues that affect the home's foundation, siding and appearance. Clogs and the accumulation of debris can cause gutters to separate because they are not designed to hold too much weight. Replacement of separated gutters may or may not be necessary depending on how big the problem is and the condition of the existing gutters. If replacement is not necessary, separated gutters may be remedied by securing the joints, another relatively simple and inexpen-



• Peeling exterior paint: Paint that appears to be peeling off of your home may indicate that water is seeping over the edge of the gutter closest to your home. When that happens, water is coming down the side of the house, causing the paint to peel. In such instances, replacing the gutters is often necessary.

· Basement flooding: Not all signs of deteriorating gutters are outside a home. Many a homeowner has been flummoxed by flooding in their basements, and such flooding can be caused by aging, ineffective gutters. That's because deteriorating gutters sometimes allow water to leak near the foundation of a home, contributing to basement flooding.

Spring is an ideal time to inspect gutters and have any issues fixed so your home is ready for when leaves begin to fall or harsh winter weather arrives.



We're here to help you

with all your construction and landscaping needs

- Custom Design & Installation
- Natural Rock Work
- Retaining Walls
- Tree Work
- Fences & Decks
- Paver & Flagstone Patios & Paths

- Night Lighting
- Water Features
- Pruning & Mowing
- Creekside Restoration
- Lot Clearing and more

We are now providing home remodel and new construction projects

Call for a free estimate

Serving The **Central** Coast



503-398-5586

Commercial & Residential P.O. Box 102, Pacific City, OR 97135 Licensed • Bonded • Insured

LCB#8710 • CCB#183477



AVERILL LANDSCAPING MATERIALS

Bark Dust (Fir & Hemlock) Compost • Red Rock • Decorative Rock Pickup Or Delivery Available

503-457-6023 or 503-801-1214

BARBUR LAW_{LLC}

Practical. Reliable. Local.



Scott Barbur Attorney



Laura Laskey
Attorney

WILLS
TRUSTS
PROBATE
BUSINESS
REAL PROPERTY

Open 9 to 5, Monday to Friday

1000 N. Main Avenue, Suite 7 Tillamook, OR 97141

503-842-2553

www.barburlaw.com

The many benefits of houseplants

The lines between the outdoors and indoors are being blurred. Homeowners build extensive outdoor living spaces so they can relax on weather-resistant furniture and even cook in lavish kitchens in their backyards. In addition, indoor threeseason rooms full of bright, open windows that showcase outdoor vistas challenge the boundaries between outside and inside.

For those working with limited budgets, there are some easy, inexpensive ways to enjoy the majesty of natural landscapes indoors. Houseplants can be used to improve indoor spaces, and they also provide various health benefits.

Help with allergies

According to WebMD, rooms with houseplants tend to have less dust and mold in them than those without any foliage. Leaves and other parts of the plants serve as natural filters, catching airborne particles and allergens. Plants with textured leaves might be especially effective at trapping particles.

Put more oxygen into the

aiı

The human respiratory system works by bringing in oxygen and releasing carbon dioxide. Plants do the opposite during photosynthesis. They absorb carbon dioxide and then release oxygen. Plants can put much more oxygen into the air, improving indoor conditions.

Increase indoor humidity and reduce illness

Studies from the Agricultural University of Norway found that indoor plants can increase humidity in indoor spaces, which decreases the incidences of sore throats, dry coughs, dry skin, and the common cold. Higher absolute humidity can decrease the chances of survival and transmission of the flu virus.

Filter the air

Researchers who presented their work at the 252nd National Meeting & Exposition of the American Chemical Society found certain houseplants can combat the potentially harmful effects of volatile organic compounds. Plants may help filter out VOCs like benzene, acetone and formaldehyde, which can

enter indoor air via cleaning supplies, dry-cleaned clothes, furniture, printers, and paints.

Improve interior atmosphere

Prevention magazine says plants can be used to screen unattractive areas, moderate room temperature by shading spots from the sun and even reduce noise. Plants also can improve ambiance and create a pleasing atmosphere in a

Can improve mood

Growing and caring for plants can alleviate everyday stress. A nationwide study from UK Magazine Gardeners World found 80 percent of gardeners declared themselves satisfied with life compared to 67 percent among non-gardeners. Gardeners were more positive mentally. Greenery can help people feel more at home and improve mental health. A rehab center in Norway found patients reported a greater increase in well-being four weeks after having greenery added to their surroundings.

Houseplants can improve indoor areas and positively affect personal health.



Simple ways to improve a kitchen pantry

People have been spending more time at home than in years past, and certain projects around the house have become a priority. One home improvement idea that serves the double benefit of creating organization and making cooking at home more efficient is to reimagine the kitchen pantry.

A pantry is a room or closet where food, beverages and linens or dishes are stored. Pantries can be highly useful spaces that provide ancillary storage in kitchens. Many modern homes are equipped with pantries, but older homes may require some modification to create more useful pantries. Whether starting from scratch or modifying an existing pantry, these tips can help projects go more smoothly.

• Maximize vertical storage. Utilizing vertical areas can help increase storage capacity. Build in extra nooks by investing in undershelf storage baskets. These baskets can instantly create designated areas for different types of ingredients. Homeowners also can look for ways to use the inside of cabinet doors or add extra shelves on walls or in eaves.

- Consider your needs. Figure out which items you would like to store in the pantry and then shop for corresponding storage systems. For example, storage solutions may feature wine bottle racks, baskets for potatoes and other produce, shelving for small appliances, and even pull out racks for baking pans or cutting boards.
- Use clear storage. Put ingredients in clear, airtight containers of similar dimensions so that you can easily find items you need. Transfer bulky items, like cereals and baking supplies, to storage containers for uniformity.
- Store bulk items elsewhere. Bulk shopping can be cost-efficient, but bulk items

can quickly eat up real estate in the pantry. Designate another area for non-perishable bulk products, like paper goods or canned items, such as in a garage or utility room.

- Pull out drawers are convenient. Pull-out drawers can reduce the need to seek and reach for items. These drawers conveniently roll out so items in the back can be accessed without disturbing foods in the front. Drawers can be custom built for any pantry space.
- Make it accessible. Think about who will be taking items from the pantry. Put children's snacks on the bottom pantry shelf where they can reach them, and then organize other shelves for adults in the home.

A pantry remodel can add valuable storage space and make one of the busiest rooms in the house operate more efficiently.







Lawn watering and fertilizing techniques

lush, green lawn is a sight Ato behold. Many variables are involved in growing and maintaining grass, and water and fertilizer are among the most important components.

Knowing how much water and fertilizer to apply and when to apply it can make a big difference in the appearance and health of a lawn. That's because a well-fed and watered lawn will develop a better root system, which makes the lawn less vulnerable to stressors like drought, mowing, foot traffic, and heat, according to the Scotts® company.

Fertilize

There is no magic formula governing when to fertilize a lawn. The type of grass and how wellestablished a lawn is must be considered. Experts suggest having the soil tested to determine its pH levels and if any nutrients are lacking. A fertilizing schedule can then be developed after testing.

Keep in mind that overfeeding a lawn will not make it grow any better and actually can damage the turf. Several small applications of fertilizer during the lawn's most active growing period may be helpful, advises the home improvement resource Tools Around the House. An annual application (late spring for warm-season grass or fall for cool-season grass) may be all that's needed.

Certain fertilizers need to be applied and watered in. Others may be combined with weedcontrol products and must be set on top of damp grass. Read packaging to determine the right application.

Water


The right watering schedule and techniques can help a lawn thrive. Scotts® says adjusting for climate and nature can help grass to grow strongly. A lawn that has a grayish cast or appears dull green is telling an owner that it needs water. Another test is to step on the lawn. If footprints disappear quickly, the grass blades have enough moisture to spring

Water the lawn in the morning before 10 a.m. when it's cooler and the winds tend to be calm so that the water can soak in. For those who must water at night, do so in early evening so that the water can dry before nightfall and will not contribute to disease.

Scotts® says to water an established lawn until the top six to eight inches of soil is wet. Most lawns need one to 1.5 inches of water per week from rain or a hose to soak the soil that deeply.

Newly established lawns may require more water to keep the soil moist but not soggy.

Visit a lawn care center for more information on watering the type of lawn for your area or visit www.scotts.com for additional tips.



Dennis Widmer Construction Inc.

Where Quality and Creativity go hand in hand: Building in Tillamook County since 1986

- Remodels/Additions,
- including Kitchens
- Baths
- Windows
- Siding
- Decks
- All phases of construction!

****** Ttruly enjoy **1** being in the design process, perfecting it, building it, and making it a reality. If you are considering a building project of any kind, I would love the opportunity to talk to you."

CCB #207888



Contact us today! Phone: 503-812-0288 www.denniswidmerconstruction.com

Email: 19dwc86@gmail.com

Low-maintenance lawn alternatives

A traditional lawn may not be right for every property nor desired by every homeowner. There is no denying that lawns take time and effort to establish and daily or weekly maintenance to thrive. Homeowners who find that a traditional lawn is not practical can explore some low-maintenance alternatives.

Wildflower meadow

Homeowners with wide swaths of property may discover meadows are costand time-efficient. Stores sell special wildflower meadow mixes of seeds or homeowners can use wildflower plug plants throughout areas

where grasses are left to grow longer. This natural area can be a home to wildlife and an idyllic backdrop to a home. Most meadows only require a spring or summer and autumn cut to thrive and look good.

Ornamental grasses

Partition areas of the prop-

erty for ornamental grasses to grow. The gardening resource Elemental Green says ornamental grasses tend to be drought-resistant and lowmaintenance. They won't need much fertilizer and are often resistant to pests as well. Ornamental grasses grow in tufts or sprays and will not require mowing. However, they are not ideal for areas that get foot traffic.


Moss

Moss can thrive in shady areas and ones where the soil tends to stay a bit damp. Moss is velvety soft and green, so it can mimic the look of a traditional lawn but won't require mowing and other upkeep. Because it spreads quickly, moss can

NEHALEM BAY READY MIX • MOHLER SAND & GRAVEL, LLC

- Hot Water
- Prompt Delivery
- Crushed Rock
- Fill Material
- Drain Rock
- Rip Rap
- Decorative Boulders
- Bark

H48180



Call in advance for Saturday delivery. CCB #160326

20890 Foss Road, Nehalem

503-368-5157

Continued on Page 7

Renovation trends that figure to be popular in the year ahead

Home renovation trends are ever-changing. Renovations that might have been de rigueur 20 years ago may seem dated now. Recognizing the potentially popular trends of tomorrow is a great way for homeowners to give their homes a fresh new look and put themselves in

position to capitalize on popular trends when they put their homes on the market. That's especially so after 2020, a year when millions of people spent more time at home than ever before. All that time working from home and relaxing at home gave millions of homeowners ideas about what they like about their homes and what they hope to change. The following are some renovation trends that various experts suspect could emerge in 2021.

• Eco-friendly living:
Climate change, and how to combat it, was a hot button issue during the 2020 presidential election in the United States. So it should come as no surprise that urdesignmag. com, a web magazine that showcases creative trends in design, architecture, art, technology, and fashion, predicts that eco-friendly living solutions figure to be



hot commodities in 2021. Eco-friendly appliances, furniture and designs can help to conserve energy and reduce waste, which environmentalists and government agencies like the Environmental Protection Agency note are two critical components in the fight against climate change.

• Large windows: Large windows can provide stunning views of the outdoors and allow ample natural light into a home. It may not be a coincidence if large windows prove to be a hot trend in 2021. The COVID-19 pandemic that dominated much of 2020 forced many people to spend considerably more time at home. Darker homes without much natural light can adversely affect mood, especially when people are spending more time at home. HGTV predicts that homeowners will seek ways to bring more natural light into their homes in 2021,

and large windows naturally brighten homes while making rooms appear bigger, helping people feel less cramped. That's an especially beneficial characteristic when spending more time indoors at home.

• Minimalism: The anticipated popularity of minimalism in 2021 may also be connected to the pandemic. As professionals were

forced to work from home and many families spent more time together inside their homes then ever before, they may have recognized a need to cut back on clutter, including extra furniture. A minimalist approach is both simple and clean, which can make homes feel less claustrophobic.

• Multi-functional spaces: Homeowners asked a lot of their homes in 2020, as rooms were transformed into multi-functional spaces seemingly overnight. HGTV notes that spending more time at home showed homeowners that it may not make sense to dedicate entire rooms of a home to a single purpose. Renovations that can help homeowners transform rooms into multifunctional spaces figure to be hot commodities in the vears ahead.



We finance **up to 100**% of your home's value, less what you owe. Plus, you pay **little to no fees, and no closing costs** except escrow and appraisal if needed. All for a fantastic rate that saves you a bundle.

Apply Online or in Person Today!

For more information, text: Home Equity to 360-351-4111

1510 3rd St Tillamook www.tlcfcu.org • 503.842.7523





Lawn

Continued from Page 6

take over quite rapidly. You will need to protect areas where you do not want moss by creating barriers to stop spread.

Gravel

Stone and gravel areas can

reduce maintenance in the landscape and require very little upkeep. When gravel is installed correctly, weeds may not grow readily. Gravel installation may include laying heavy-duty, semi-permeable landscape fabric, which is available in home improvement centers. Gravel is cheaper than pavers and can be just as beautiful.

Artificial turf


If the desired look is a lawn without all the upkeep, there are various artificial grass options on the market. Homeowners who opt for artificial turf can save money and space devoted to lawn mowers and other lawn tools.

Grass may be ideal for some, but there are alternatives for people who have troublesome landscapes or desire a low-maintenance product for their homes.

SPRING INTO ENERGY SAVINGS WITH A VARIETY OF ENERGY EFFICIENCY PROGRAMS!

EXCLUSIVE ENERGY SAVINGS

AT







HEAT PUMP WATER HEATERS

Heat pump water heaters are not only the most efficient way to heat water, they also help to reduce energy waste and hot water costs by up to 50%!
Tillamook PUD offers a \$600 rebate on qualifying unitary models and a \$800 rebate on qualifying split-system models.



WINDOWS

Looking into new windows?
Through the weatherization program at Tillamook PUD, site built and manufactured homes could qualify for a \$6 per sq. ft rebate on ENERGY STAR®
Replacement Windows with a U-Value of .30 or below.
*A free energy audit of your home must be completed

SMART THERMOSTATS

At home or away, a smart thermostat helps you save energy and stay comfortable!
Tillamook PUD is now offering a \$150 rebate on all qualifying smart thermostat purchases.

START SAVING TODAY

For more information about Energy Efficiency and the programs offered at Tillamook PUD, visit www.tpud.org/ways-to-save/.

before installation.

TILLAMOOK PUD

PO Box 433 • 1115 Pacific Ave. Tillamook, OR 97141 **503-842-2535 • 800-422-2535**